

# **Press release**

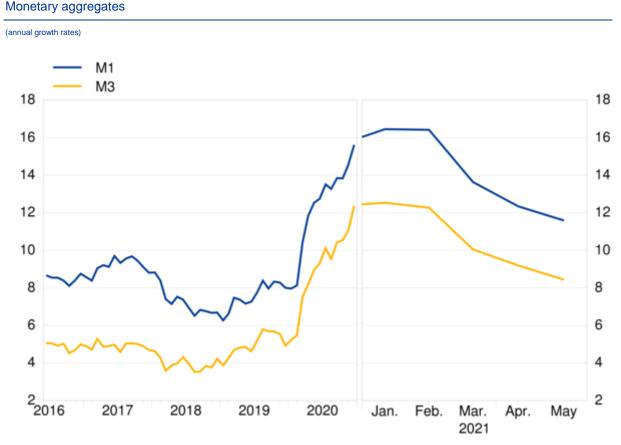
25 June 2021

# Monetary developments in the euro area: May 2021

- Annual growth rate of broad <u>monetary aggregate M3</u> decreased to 8.4% in May 2021 from 9.2% in April
- Annual growth rate of narrower <u>monetary aggregate M1</u>, comprising currency in circulation and overnight deposits, decreased to 11.6% in May from 12.3% in April
- Annual growth rate of <u>adjusted loans to households</u> stood at 3.9% in May, compared with 3.8% in April
- Annual growth rate of <u>adjusted loans to non-financial corporations</u> decreased to 1.9% in May from 3.2% in April

# Components of the broad monetary aggregate M3

The annual growth rate of the broad monetary aggregate M3 decreased to 8.4% in May 2021 from 9.2% in April, averaging 9.2% in the three months up to and including May. The <u>components of M3</u> showed the following developments. The annual growth rate of the narrower aggregate M1, which comprises currency in circulation and overnight deposits, decreased to 11.6% in May from 12.3% in April. The annual growth rate of short-term deposits other than overnight deposits (M2-M1) decreased to -0.7% in May from 0.3% in April. The annual growth rate of marketable instruments (M3-M2) increased to 11.3% in May from 10.5% in April.



# Chart 1

## Data for monetary aggregates

Looking at the <u>components' contributions to the annual growth rate of M3</u>, the narrower aggregate M1 contributed 8.1 percentage points (down from 8.6 percentage points in April), short-term deposits other than overnight deposits (M2-M1) contributed -0.2 percentage point (down from 0.1 percentage point) and marketable instruments (M3-M2) contributed 0.6 percentage point (up from 0.5 percentage point).

From the perspective of the holding sectors of <u>deposits in M3</u>, the annual growth rate of deposits placed by households decreased to 7.9% in May from 8.3% in April, while the annual growth rate of deposits placed by non-financial corporations decreased to 8.9% in May from 12.8% in April. Finally, the annual growth rate of deposits placed by non-monetary financial corporations (excluding insurance corporations and pension funds) increased to 11.4% in May from 8.7% in April.

European Central Bank Directorate General Communications, Global Media Relations Division Sonnemannstrasse 20, 60314 Frankfurt am Main, Germany Tel.: +49 69 1344 7455, e-mail: media@ecb.europa.eu, website: www.ecb.europa.eu

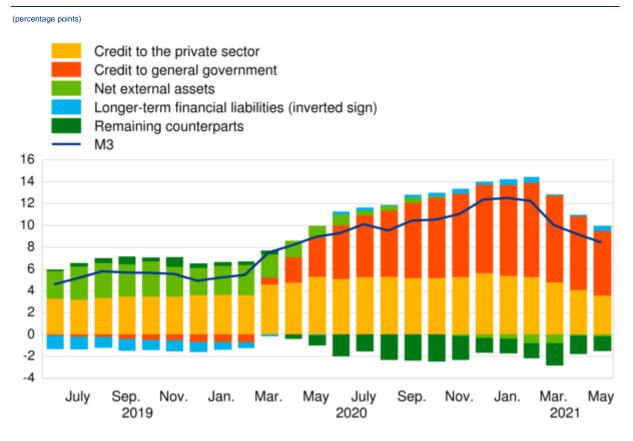
Reproduction is permitted provided that the source is acknowledged.

# Counterparts of the broad monetary aggregate M3

As a reflection of changes in the items on the monetary financial institution (MFI) consolidated balance sheet other than M3 (<u>counterparts of M3</u>), the annual growth rate of M3 in May 2021 can be broken down as follows: credit to general government contributed 5.9 percentage points (down from 6.7 percentage points in April), credit to the private sector contributed 3.6 percentage points (down from 4.1 percentage points), longer-term financial liabilities contributed 0.4 percentage point (up from 0.1 percentage point), net external assets contributed -0.2 percentage point (down from -0.1 percentage point), and the remaining counterparts of M3 contributed -1.3 percentage points (up from -1.6 percentage points).

## Chart 2

#### Contribution of the M3 counterparts to the annual growth rate of M3



Data for contribution of the M3 counterparts to the annual growth rate of M3

#### **European Central Bank**

Directorate General Communications, Global Media Relations Division Sonnemannstrasse 20, 60314 Frankfurt am Main, Germany Tel.: +49 69 1344 7455, e-mail: media@ecb.europa.eu, website: www.ecb.europa.eu

# Credit to euro area residents

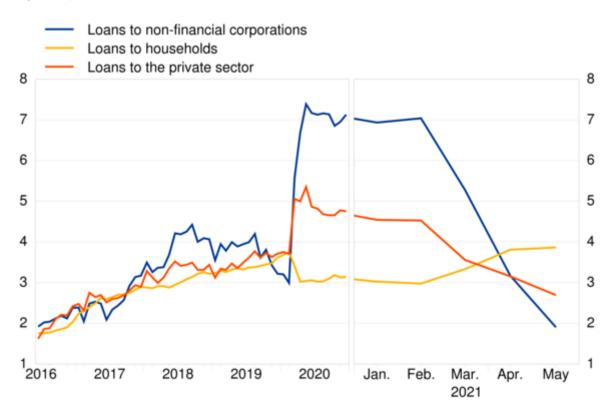
As regards the dynamics of credit, the annual growth rate of total <u>credit to euro area residents</u> decreased to 6.7% in May 2021 from 7.7% in the previous month. The annual growth rate of <u>credit to</u> <u>general government</u> decreased to 15.4% in May from 18.0% in April, while the annual growth rate of <u>credit to the private sector</u> decreased to 3.5% in May from 4.0% in April.

The annual growth rate of <u>adjusted loans to the private sector</u> (i.e. adjusted for loan sales, securitisation and notional cash pooling) decreased to 2.7% in May from 3.2% in April. Among the borrowing sectors, the annual growth rate of <u>adjusted loans to households</u> stood at 3.9% in May, compared with 3.8% in April, while the annual growth rate of <u>adjusted loans to non-financial</u> <u>corporations</u> decreased to 1.9% in May from 3.2% in April.

## Chart 3

### Adjusted loans to the private sector

(annual growth rates)



## Data for adjusted loans to the private sector

#### **European Central Bank**

Directorate General Communications, Global Media Relations Division Sonnemannstrasse 20, 60314 Frankfurt am Main, Germany Tel.: +49 69 1344 7455, e-mail: media@ecb.europa.eu, website: www.ecb.europa.eu

Reproduction is permitted provided that the source is acknowledged.

## Notes:

- Data in this press release are adjusted for seasonal and end-of-month calendar effects, unless stated otherwise.
- "Private sector" refers to euro area non-MFIs excluding general government.
- Hyperlinks in the main body of the press release and in annex tables lead to data that may change with subsequent releases as a result of revisions. Figures shown in annex tables are a snapshot of the data as at the time of the current release.